TOSHIBA Transistor Silicon NPN Epitaxial Planar Type

# 2SC4322

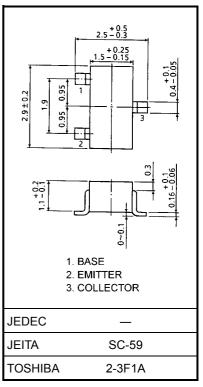
### VHF~UHF Band Low Noise Amplifier Applications

Unit: mm

- Low noise figure, high gain.
- NF = 1.8dB,  $|S_{21e}|^2 = 7.5dB$  (f = 2 GHz)

#### Maximum Ratings (Ta = 25°C)

Characteristics	Symbol	Rating	Unit	
Collector-base voltage	$V_{CBO}$	20	V	
Collector-emitter voltage	V <sub>CEO</sub>	10	V	
Emitter-base voltage	V <sub>EBO</sub>	1.5	V	
Base current	Ι <sub>Β</sub>	7	mA	
Collector current	I <sub>C</sub>	15	mA	
Collector power dissipation	PC	150	mW	
Junction temperature	Tj	125	°C	
Storage temperature range	T <sub>stg</sub>	-55~125	°C	



#### Weight: 0.012 g (typ.)

### **Microwave Characteristics (Ta = 25°C)**

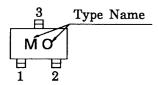
Characteristics	Symbol	Test Condition	Min	Тур.	Max	Unit	
Transition frequency	f <sub>T</sub>	$V_{CE} = 6 \text{ V}, I_{C} = 7 \text{ mA}$	7	10	_	GHz	
Insertion gain	S <sub>21e</sub>   <sup>2</sup> (1)	$V_{CE} = 6 \text{ V}, I_{C} = 7 \text{ mA}, f = 1 \text{ GHz}$		13	_	dB	
insertion gain	S <sub>21e</sub>   <sup>2</sup> (2)	$V_{CE} = 6 \text{ V}, I_{C} = 7 \text{ mA}, f = 2 \text{ GHz}$	4.5	7.5	_		
Noise figure	NF (1)	$V_{CE} = 6 \text{ V}, I_{C} = 3 \text{ mA}, f = 1 \text{ GHz}$	_	1.4	_	dB	
Noise liguie	NF (2)	$V_{CE} = 6 \text{ V}, I_C = 3 \text{ mA}, f = 2 \text{ GHz}$		1.8	3.0	ub	

### **Electrical Characteristics (Ta = 25°C)**

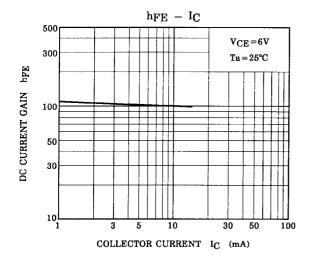
Characteristics	Symbol	Test Condition	Min	Тур.	Max	Unit
Collector cut-off current	I <sub>CBO</sub>	$V_{CB} = 10 \text{ V}, I_{E} = 0$	_	_	1	μА
Emitter cut-off current	I <sub>EBO</sub> V <sub>EB</sub> = 1 V, I <sub>C</sub> = 0		_	_	1	μА
DC current gain	h <sub>FE</sub>	V <sub>CE</sub> = 6 V, I <sub>C</sub> = 7 mA	50	_	250	
Output capacitance	C <sub>ob</sub>	V <sub>CB</sub> = 10 V, I <sub>E</sub> = 0, f = 1 MHz (Note)	_	0.45	_	pF
Reverse transfer capacitance	C <sub>re</sub>	$\frac{1}{2}$ $A \cap A$		0.35	0.8	pF

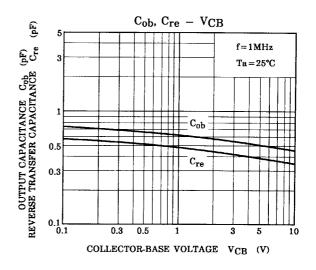
Note:  $C_{re}$  is measured by 3 terminal method with capacitance bridge.

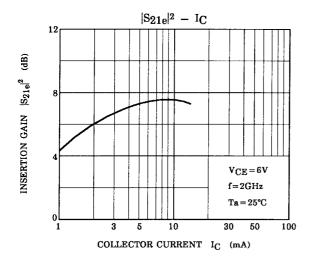
# Marking

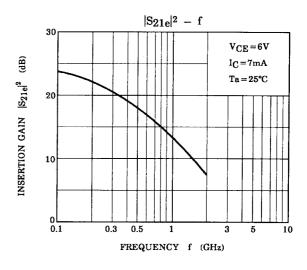


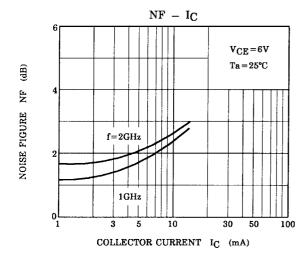
2 2003-03-19

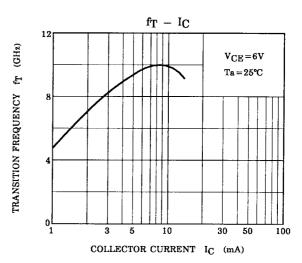




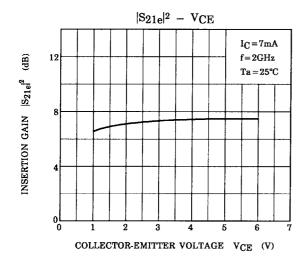


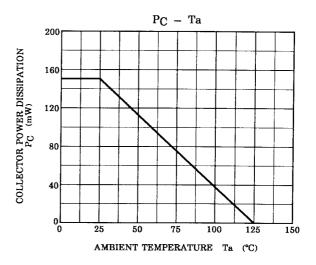






3





# S-Parameter $Z_0 = 50 \Omega$ , Ta = 25°C

## $\text{V}_{\text{CE}} = \text{6 V, I}_{\text{C}} = \text{3 mA}$

Frequency	S11		S21		S12		S22	
MHz	MAG	ANG	MAG	ANG	MAG	ANG	MAG	ANG
200	0.764	-25.0	7.758	153.8	0.037	76.2	0.934	-16.4
400	0.613	-44.9	6.493	132.9	0.065	67.0	0.808	-27.7
600	0.473	-57.9	5.331	117.9	0.085	62.8	0.702	-34.3
800	0.356	-66.9	4.433	106.2	0.102	61.2	0.623	-38.0
1000	0.261	-70.4	3.738	97.7	0.117	60.4	0.575	-40.6
1200	0.198	-71.7	3.266	90.1	0.132	60.2	0.544	-42.4
1400	0.147	-66.3	2.853	83.0	0.147	60.1	0.529	-44.1
1600	0.129	-54.9	2.555	78.2	0.163	60.3	0.519	-46.4
1800	0.114	-41.8	2.348	72.8	0.179	60.0	0.514	-49.0
2000	0.124	-34.5	2.108	69.2	0.192	60.1	0.513	-52.4

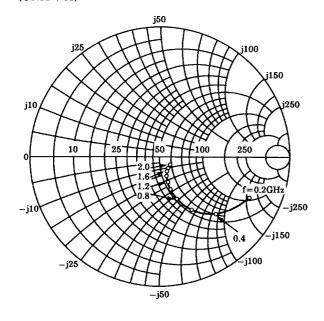
### $V_{CE} = 6 V$ , $I_C = 7 mA$

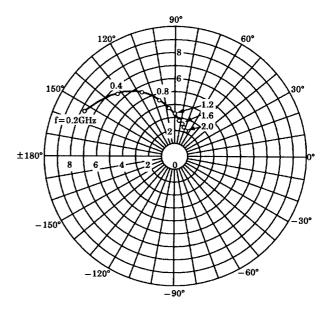
Frequency	S11		S21		S12		S22	
MHz	MAG	ANG	MAG	ANG	MAG	ANG	MAG	ANG
200	0.560	-35.3	12.525	142.0	0.032	74.2	0.853	-21.5
400	0.367	-54.1	8.958	118.8	0.055	69.5	0.678	-30.1
600	0.248	-63.4	6.693	105.3	0.073	68.4	0.581	-32.7
800	0.158	-62.4	5.270	95.5	0.091	68.6	0.530	-33.6
1000	0.101	-47.8	4.319	88.5	0.110	68.4	0.506	-34.7
1200	0.088	-27.3	3.687	82.1	0.128	67.9	0.493	-36.0
1400	0.099	-4.3	3.188	76.2	0.146	67.0	0.491	-37.8
1600	0.131	-0.7	2.813	71.9	0.165	66.2	0.492	-40.5
1800	0.152	0.4	2.563	67.4	0.183	65.2	0.498	-43.7
2000	0.167	-1.7	2.276	64.5	0.198	64.5	0.500	-47.5

4 2003-03-19

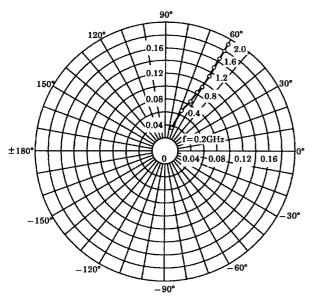
 $\begin{array}{l} S_{11e} \\ V_{CE} = 6V \\ I_{C} = 3mA \\ Ta = 25^{\circ}C \\ (UNIT:\Omega) \end{array}$ 







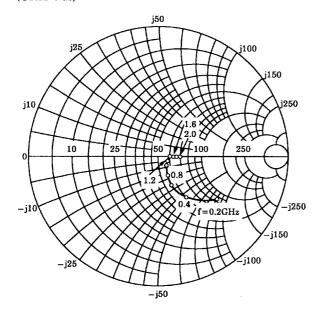
 $S_{12e}$   $V_{CE} = 6V$   $I_{C} = 3mA$   $T_{a} = 25^{\circ}C$ 

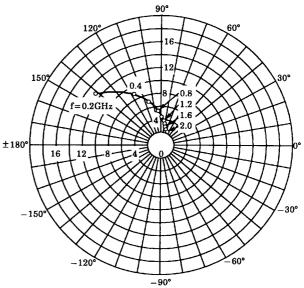


 $\begin{array}{c} S_{22e} \\ V_{CE} = 6V \\ I_{C} = 3mA \\ T_{a} = 25^{\circ}C \\ (UNIT:\Omega) \\ \\ j_{25} \\ \\ -j_{10} \\ \\ -j_{25} \\ \\ \\ \\ -j_{50} \\ \end{array}$ 

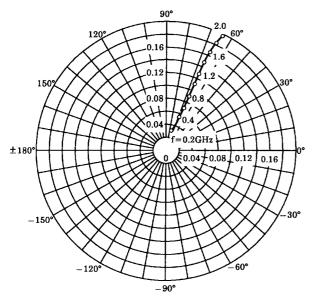
 $\begin{array}{l} S_{11e} \\ V_{CE} = 6V \\ I_{C} = 7mA \\ T_{a} = 25^{\circ}C \\ (UNIT:\Omega) \end{array}$ 

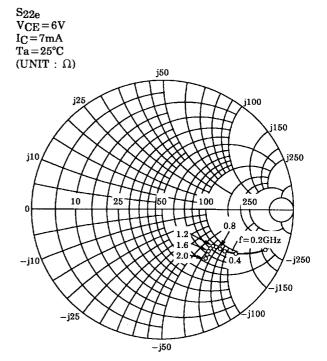






 $S_{12e}$   $V_{CE} = 6V$   $I_{C} = 7mA$  $T_{a} = 25^{\circ}C$ 





2003-03-19

6

#### **RESTRICTIONS ON PRODUCT USE**

000707EAA

- TOSHIBA is continually working to improve the quality and reliability of its products. Nevertheless, semiconductor devices in general can malfunction or fail due to their inherent electrical sensitivity and vulnerability to physical stress. It is the responsibility of the buyer, when utilizing TOSHIBA products, to comply with the standards of safety in making a safe design for the entire system, and to avoid situations in which a malfunction or failure of such TOSHIBA products could cause loss of human life, bodily injury or damage to property. In developing your designs, please ensure that TOSHIBA products are used within specified operating ranges as set forth in the most recent TOSHIBA products specifications. Also, please keep in mind the precautions and conditions set forth in the "Handling Guide for Semiconductor Devices," or "TOSHIBA Semiconductor Reliability Handbook" etc..
- The TOSHIBA products listed in this document are intended for usage in general electronics applications (computer, personal equipment, office equipment, measuring equipment, industrial robotics, domestic appliances, etc.). These TOSHIBA products are neither intended nor warranted for usage in equipment that requires extraordinarily high quality and/or reliability or a malfunction or failure of which may cause loss of human life or bodily injury ("Unintended Usage"). Unintended Usage include atomic energy control instruments, airplane or spaceship instruments, transportation instruments, traffic signal instruments, combustion control instruments, medical instruments, all types of safety devices, etc.. Unintended Usage of TOSHIBA products listed in this document shall be made at the customer's own risk.
- The information contained herein is presented only as a guide for the applications of our products. No
  responsibility is assumed by TOSHIBA CORPORATION for any infringements of intellectual property or other
  rights of the third parties which may result from its use. No license is granted by implication or otherwise under
  any intellectual property or other rights of TOSHIBA CORPORATION or others.
- The information contained herein is subject to change without notice.

This datasheet has been download from:

www.datasheetcatalog.com

Datasheets for electronics components.